



PRODUCT LIST 3.3

VALID FROM NOVEMBER 12, 2018




### REAX BOARD 250 - PT / COACH / PHYSIO **RX1410**

FRONTAL INCLINATION: +/- 11% LATERAL INCLINATION: +/- 14%

TABLET NEEDED TO RUN THE REAX BOARD APP TABLET NOT INCLUDED





### SHIPMENT INFORMATION

1 | WOODEN BOX 5 | CARTONS

1,830

520,00 | 1146,40

### **TECHNICAL SPECS**

250,00 | 98,43

33,00 | 12,99

125,00 | 49,21

440,00 | 970,03

### **POWER** INFORMATION

Power Supply

110-240V / 50-60Hz


2KW / 10A

### REAX BOARD 125 - PT / COACH / PHYSIO **RX1412**

FRONTAL INCLINATION: +/- 11% LATERAL INCLINATION: +/- 14%

TABLET NEEDED TO RUN THE REAX BOARD APP TABLET NOT INCLUDED





### **SHIPMENT** INFORMATION

1 | WOODEN BOX

1,100

380,00 | 837,76

1

### **TECHNICAL SPECS**

125,00 | 49,21

33,00 | 12,99

125,00 | 49,21

Weight (kg | lbs)

320,00 | 705,48

**POWER** 

INFORMATION

Power Supply

110-240V / 50-60Hz

2KW / 10A

# REAX BOARD 250 - studio RX1458

FRONTAL INCLINATION: +/- 11% LATERAL INCLINATION: +/- 14%



### SHIPMENT INFORMATION

Packages I Tyne

### 1 | WOODEN BOX 6 | CARTONS

Total Volume (m³)

### 1,990

Total Weight (kg | lbs)

### 550,00 | 1212,54

40C

1

### TECHNICAL SPECS (reax touch station)

115,00 | 45,28

\\/idth (cm Lin)

29,00 | 11,42

Denth (cm Lin)

26,00 | 10,24

Weight (kg | lhs)

28,00 | 61,73

### POWER INFORMATION

Power Supply

110-240V / 50-60Hz

Power Consumption

100W / 5A

### TECHNICAL

SPECS (reax board 250)

\_engnt (cm | ir

250,00 | 98,43

Height (cm | in)

33,00 | 12,99

Width (cm I in)

125,00 | 49,21

Meight (kg | lhs)

440,00 | 970,03

### POWER INFORMATION

Power Sunnly

110-240V / 50-60Hz

Dower Consumption

2KW / 10A

# REAX BOARD 125 - studio RX1459

FRONTAL INCLINATION: +/- 11% LATERAL INCLINATION: +/- 14%



### SHIPMENT INFORMATION

ackages | Type

### 1 | WOODEN BOX 1 | CARTON

ntal Volume (m³)

1,260

Total Weight (kg | lhs)

410,00 | 903,89

MO

1

### TECHNICAL SPECS (reax touch station)

Height (cm | in)

115,00 | 45,28

Width (cm | in)

29,00 | 11,42

B 11 / 11:1

26,00 | 10,24

Weight (kg | lhs

28,00 | 61,73

### POWER INFORMATION

Power Supply

110-240V / 50-60Hz

Power Consumption

100W / 5A

### TECHNICAL

SPECS (reax board 125)

crigini (ciri j iri)

125,00 | 49,21

Height (cm | in

33,00 | 12,99

Width (cm | in)

125,00 | 49,21

Weight (kg | lhs

320,00 | 705,48

POWER INFORMATION

Power Supply

110-240V / 50-60Hz

Power Consumption

2KW / 10A

# **REAX BOARD 250 - CLUB RX1462**



### SHIPMENT INFORMATION

Packages | Type

1 | WOODEN BOX 7 | CARTONS

Total Volume (m³)

2,000

Total Weight (kg | lbs)

557,00 | 1227,97

MOQ

1

TECHNICAL
SPECS (reax workout library)

LL LL LL ( -- L L )

180,00 | 70,87

Width (cm Lin)

29,00 | 11,42

Depth (cm | in)

26,00 | 10,24

Weight (kg | lbs)

35,00 | 77,16

POWER INFORMATION

Power Supply

110-240V / 50-60Hz

Power Consumption

100W / 5A

TECHNICAL

SPECS (reax board 250)

enght (cm | in)

250,00 | 98,43

Height (cm. Lin)

33,00 | 12,99

. A /\* 101 / 1 \* A

125,00 | 49,21

---,-- | ..,--

440,00 | 970,03

POWER

INFORMATION
Power Supply

110-240V / 50-60Hz


Power Consumption

2KW / 10A

# SOFT MAT FOR BOARD 250 **RX1411**

SOFT FLOORING SUITABLE FOR:

- REAX BOARD 250 PT/COACH/PHYSIO
- REAX BOARD 250 STUDIO
- REAX BOARD 250 CLUB



### SHIPMENT INFORMATION

Packages | Type

1 | PLURIBALL

Total Volume (m<sup>3</sup>)

0.050

Total Weight (kg | lbs)

9,00 | 19,84

MOC

1

### TECHNICAL SPECS

Lenght (cm | in)

198,00 | 77,95

Height (cm | in)

3,00 | 1,18

Width (cm I in)

80,00 | 31,50

Neight (kg | lhs)

8,00 | 17,64

# TABLET RX1414

"INCLUDING: REAX BOARD APP REAX TABLET COVER"



### SHIPMENT INFORMATION

Packages | Type

1 | CARTON BOX

Total Volume (m³)

0,002

Total Weight (kg | lbs)

1,00 | 2,20

MOC

1

### TECHNICAL SPECS

Lenght (cm | in)

NA | NA

Height (cm Lin)

NA | NA

\\/idth (cm Lin)


NA | NA

Weight (kg | lbs

NA | NA

# REAX BALANCE 250 RX1003

"FRONTAL INCLINATION: +/- 11% LATERAL INCLINATION: +/- 14%"



### SHIPMENT INFORMATION

Packages I Type

1 | WOODEN BOX 5 | CARTONS

Total Volume (m³)

1,830

Total Weight (kg | lbs)

450,00 | 992,08

MOC

1

### TECHNICAL SPECS

Lenght (cm | in)

250,00 | 98,43

Height (cm | in

33,00 | 12,99

VVIdth (cm | in)

125,00 | 49,21

370,00 | 815,71



WWW.REAXING.COM









# EDUCATION SERVICES REAXING TRAINING METHOD

PRODUCT LIST 3.3








## **EDUCATION SERVICES - REAXING TRAINING METHOD**

# REAXING TRAINING METHOD



# REAXING TRAINING METHOD



A ONE-DAY EDUCATION COURSE THAT TAKES PLACE IN A LOCATION SELECTED BY THE CLIENT. THE CLIENT INDICATES A DATE THAT HAS TO BE APPROVED BY REAXING.

FOR FURTHER INFORMATION CONCERNING DURATION, TYPOLOGIES AND MAX NUMBER OF PARTICIPANTS, PLEASE VISIT WWW.REAXING.COM

REAX TRAINING METHOD
"IN HOUSE"
SER007-RTM

A ONE-DAY EDUCATION COURSE THAT TAKES PLACE IN A LOCATION SELECTED BY REAXING. THE DATE OF THE COURSE IS PLANNED BY REAXING.

FOR FURTHER INFORMATION CONCERNING DURATION, TYPOLOGIES AND MAX NUMBER OF PARTICIPANTS, PLEASE VISIT WWW.REAXING.COM

REAX TRAINING METHOD
"IN OUR LOCATION"
SER009-RTM

### ADDITIONAL EXPENSES FOR TEAM

INCLUDE:

- ROUND TRIP FLIGHTS.
- ROUND TRIP TRANSFER FROM THE AIRPORT TO THE

ACCOMMODATION SITE;

- TRANSFERS FROM THE ACCOMMODATION SITE TO THE SETUP/TRAINING LOCATION;
- ROOM AND BOARD: MEALS (breakfast, lunch and dinner) AND ACCOMODATION

**SER017** 

TRAVELING DAY

DAILY ALLOWANCE

**SER021** 



WWW.REAXING.COM





